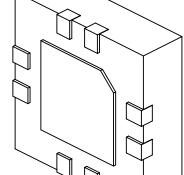
BOTTOM VIEW SIDE VIEW TOP VIEW 0.90 MAX PIN 1-0.30 TYP. -0.35 TYP. 8 7 6 6 3±0.05 0.65 TYP. 1.7±0.1 3±0.05 5 3 3 0.30 TYP. 3±0.05 - 0.05 MAX <── 1.7±0.1 ─ **MODEL** Notes: (Unless Otherwise Specified). 1) BODY: PLASTIC, SEMICONDUCTOR GRADE. 2) LEAD FRAME: COPPER, C-194 F/H. 3) LEAD FRAME PLATING: Ni Pd Au. 4) FRAME THICKNESS: 0.203mm.



BOTTOM

TOP

- 5) DIE PAD: 1.7 X 1.7 mm EXPOSED BOTTOM.
- 6) JEDEC OUTLINE: MO-220.
- 7) DIMENSIONS IN mm.

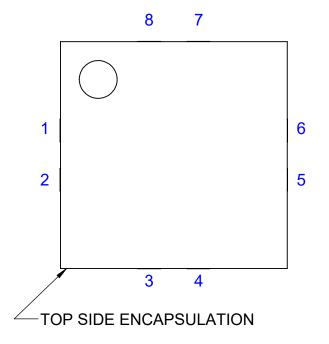
APPROVALS	DATE	TopLine*				
DRAWN T. Au	6/17/2021					
ENG M. Hart	6/17/2021	TITLE 8-LEAD 3mm P0.65mm				
MFG		QFN DAISY CHAIN				
QA		SCALE SIZE DRAWING NO. REV			REV	
CUST		16:1 A 460840 A			Α	
REVISED		DO NOT SCALE DRAWING			SHEET	1 OF 5

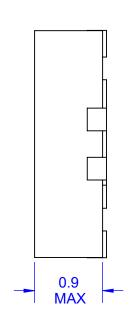
DAISY CHAIN PATTERN

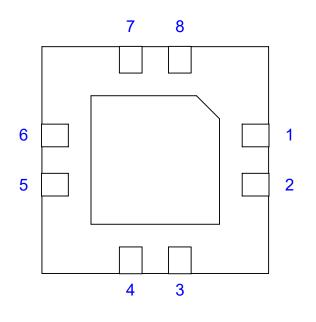
TOP VIEW

SIDE VIEW

BOTTOM VIEW



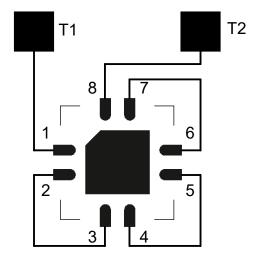




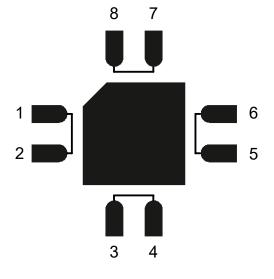
NOTE:

1. PACKAGE DAISY CHAIN BY WIRE BONDING TO INTERNAL BOND PADS.

<u>TopLine</u> °						
8-LEAD 3mm P0.65mm QFN DAISY CHAIN						
SCALE	SIZE DRAWING NO. REV					
20:1	Α	4608	Α			
DO NOT SCALE DRAWING			SHEET	2 OF 5		



RECOMMENDED PCB PADS



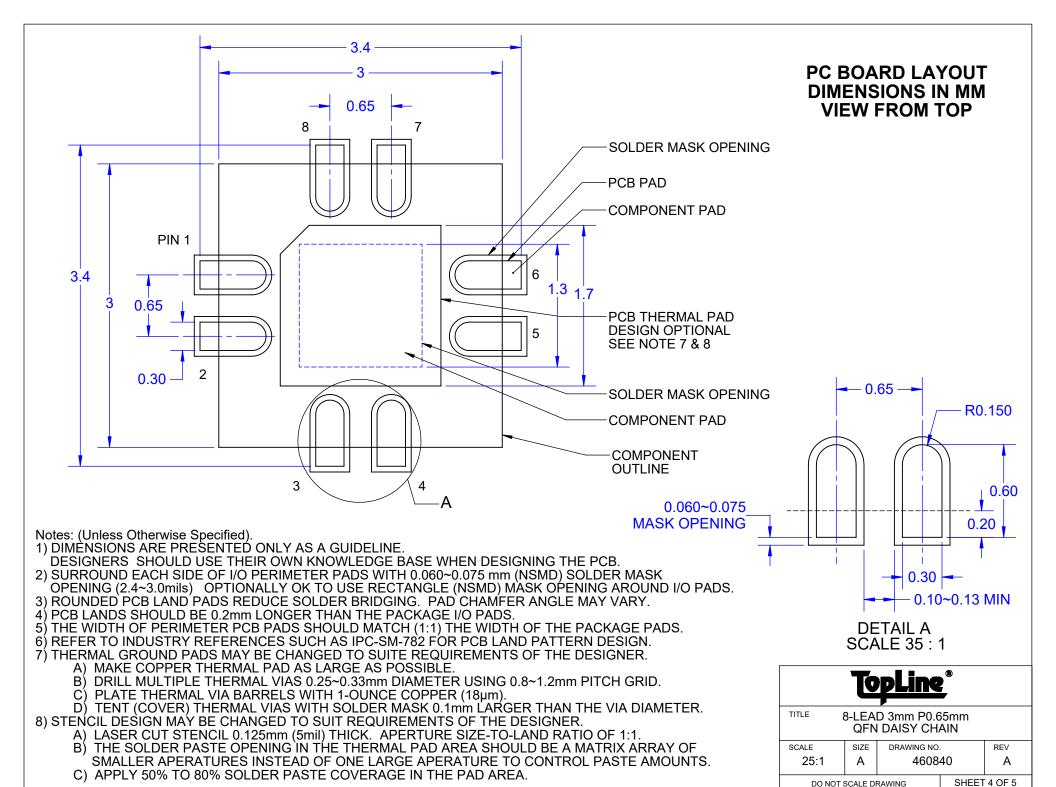
VIEW FROM TOP

T1 T2

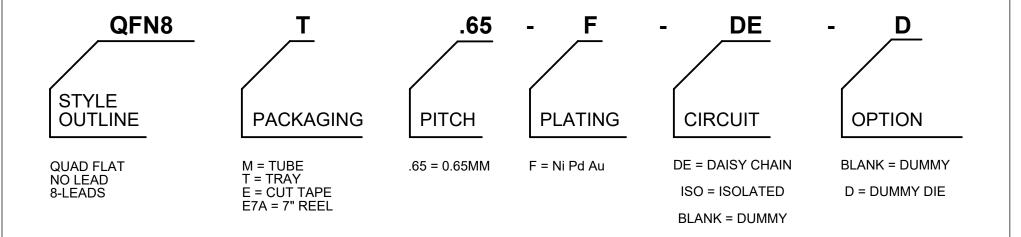
AFTER MOUNTING ON PCB

DAISY CHAIN NET LIST				
PINS	PINS			
1 ~ 2	3 ~ 4			
5 ~ 6	7 ~ 8			

<u>TopLine</u> *					
TITLE 8-LEAD 3mm P0.65mm QFN DAISY CHAIN					
SCALE	SIZE	DRAWING NO.	REV		
10:1	Α	460840		Α	
DO NOT SCALE DRAWING			SHEET	3 OF 5	



PART NUMBERING SYSTEM



PART NUMBER	DAISY CHAIN	PACKAGING	RoHS Pb-FREE	Plating	DUMMY DIE
QFN8T.65-F-DE-D	YES	JEDEC TRAY	YES	NiPdAu	YES
QFN8T.65-F-ISO	ISOLATED	JEDEC TRAY	YES	NiPdAu	NO

OTHER PART NUMBER COMBINATIONS AVAILABLE. CONTACT TOPLINE.

<u>TopLine</u> ®					
8-LEAD 3mm P0.65mm QFN DAISY CHAIN					
SCALE SIZE DRAWING NO. REV					
NONE	Α	460840 A			
DO NOT SCALE DRAWING			SHEET	5 OF 5	