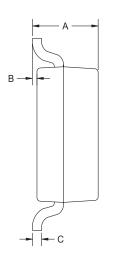
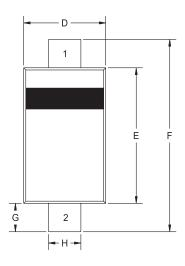
TopLine

SOD123E7A Gull Wing

Mechanical Drawing



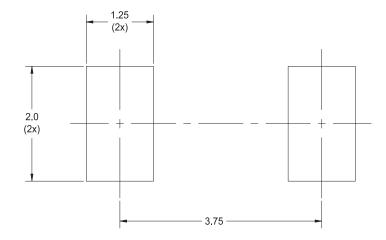


DIMENSIONS				
	INCHES		MILLIMETERS	
SYMBOL	MIN	MAX	MIN	MAX
Α	0.037	0.053	0.95	1.35
В	0.000	0.005	0.00	0.12
С	-	0.008	-	0.20
D	0.055	0.071	1.40	1.80
E	0.098	0.110	2.50	2.80
F	0.142	0.154	3.60	3.90
G	0.016	-	0.40	-
Н	0.020	0.028	0.50	0.70

Lead Code:

- 1) Cathode
- 2) Anode

Mounting Pad Geometry (Dimensions in mm)



Tape Dimensions and Orientation (Dimensions in mm)

Tape Width: 8mm

